Knowledge Distillation for Object Detection via Rank Mimicking and Prediction-Guided Feature Imitation

Gang Li^{1,2*}, Xiang Li^{1*}, Yujie Wang², Shanshan Zhang^{1†}, Yichao Wu², Ding Liang²

¹ PCA Lab[‡], Nanjing University of Science and Technology ² Sensetime Research

{gang.li, xiang.li.implus, shanshan.zhang}@njust.edu.cn, {wangyujie, wuyichao, liangding}@sensetime.com

Abstract

Knowledge Distillation (KD) is a widely-used technology to inherit information from cumbersome teacher models to compact student models, consequently realizing model compression and acceleration. Compared with image classification, object detection is a more complex task, and designing specific KD methods for object detection is non-trivial. In this work, we elaborately study the behaviour difference between the teacher and student detection models, and obtain two intriguing observations: First, the teacher and student rank their detected candidate boxes quite differently, which results in their precision discrepancy. Second, there is a considerable gap between the feature response differences and prediction differences between teacher and student, indicating that equally imitating all the feature maps of the teacher is the sub-optimal choice for improving the student's accuracy. Based on the two observations, we propose Rank Mimicking (RM) and Prediction-guided Feature Imitation (PFI) for distilling one-stage detectors, respectively. RM takes the rank of candidate boxes from teachers as a new form of knowledge to distill, which consistently outperforms the traditional soft label distillation. PFI attempts to correlate feature differences with prediction differences, making feature imitation directly help to improve the student's accuracy. On MS COCO and PASCAL VOC benchmarks, extensive experiments are conducted on various detectors with different backbones to validate the effectiveness of our method. Specifically, RetinaNet with ResNet50 achieves 40.4% mAP on MS COCO, which is 3.5% higher than its baseline, and also outperforms previous KD methods.

Introduction

As a fundamental computer vision task, object detection attracts much attention and achieves significant progress in recent years (Li et al. 2020; Zhang et al. 2021). It also has extensive applications in the real world, such as autonomous

Copyright © 2022, Association for the Advancement of Artificial Intelligence (www.aaai.org). All rights reserved.

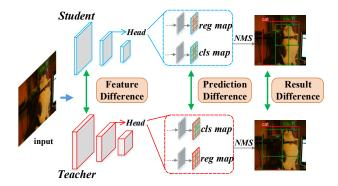


Figure 1: To figure out where the performance gap between teachers and students comes from, in this paper, we elaborately compare their behaviour, including the feature difference, prediction difference and detection result difference.

driving, intelligent surveillance and robotics. With the development of deep learning, Convolutional Neural Networks (CNNs) based detectors dominate the field and replace the traditional hand-craft detectors. When equipped with highcapacity CNN backbones, the advanced detectors can obtain satisfactory performance, however, these cumbersome models hardly satisfy real-time requirements and are useless in practical deployments. To address this dilemma, some researchers attempt to design efficient detectors, such as YOLO (Redmon and Farhadi 2017) and EfficientDet (Tan, Pang, and Le 2020). Apart from this, another solution is to transfer knowledge from cumbersome teacher models to lightweight student models, and help students to achieve comparable performance with teachers, which is known as Knowledge Distillation (KD) (Hinton, Vinyals, and Dean 2015). We focus on KD in this paper.

KD is firstly proposed to compress classification networks, but in the past few years, researchers adapt it to object detection. Mimicking (Li, Jin, and Yan 2017) only adopts proposal features from teachers as distillation targets; Chen et al. (Chen et al. 2017) borrow the idea of soft labels from (Hinton, Vinyals, and Dean 2015), and directly apply it to the classification branch of detection; (Wang et al. 2019; Sun et al. 2020) design fine-grained masks for feature imitation; DeFeat (Guo et al. 2021) investigates the balance

^{*}Equal contribution.

[†]Corresponding author.

[‡]PCA Lab, Key Lab of Intelligent Perception and Systems for High-Dimensional Information of Ministry of Education, and Jiangsu Key Lab of Image and Video Understanding for Social Security, School of Computer Science and Engineering, Nanjing University of Science and Technology.

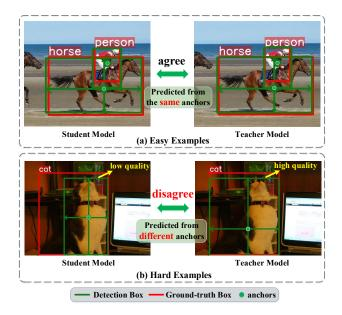


Figure 2: Comparison between the detection results from teachers and students. The final detection boxes (green bounding boxes) preserved from NMS and its corresponding anchors are plotted. (a) For easy examples, both teachers and students predict precise boxes. (b) For hard examples, students fail to generate high-quality boxes.

of foreground and background in the process of distillation; and GID (Dai et al. 2021) proposes to perform KD in an instance-wise manner. Although these works have made encouraging progress on detection knowledge distillation, they fail to conduct a deep investigation on the behaviour difference between teacher and student.

In this paper, we elaborately compare the behaviour of the teacher and student detection models, including the final detection results (after NMS), dense predictions and feature responses, as shown in Fig. 1. Through these comparisons, we obtain the following two interesting observations:

(1) The teacher and student rank their candidate detections quite differently. For teacher and student detection models, we compare their final detection boxes along with their corresponding anchors¹ in Fig. 2: for easy examples, both teachers and students can make perfect predictions and the final detection boxes are produced from the same anchors; whilst for hard examples, disagreements between students and teachers appear, i.e., the final detection box of the student is inferior and regressed from a distinct anchor. This phenomenon indicates that for hard examples, students have different anchor ranks from teachers, which may result in their performance gap. According to the observation, we propose Rank Mimicking (RM), which can transfer a new form of knowledge, i.e., the rank distribution of anchors, from teacher to student.

(2) A notable gap between the feature differences and prediction differences between teacher and student. In

Fig. 3, we visualize the prediction differences $(P_{dif} = P_{tea} - P_{stu})$ and feature differences $(F_{dif} = F_{tea} - F_{stu})$ between teachers and students. From the first two rows of Fig. 3, it is obvious that the feature differences F_{dif} are apparently inconsistent with the prediction ones P_{dif} . Specifically, inside the yellow boxes, students can already generate as precise predictions as teachers $(P_{dif}$ is small), but the corresponding F_{dif} (typically F_{dif} is positively related to KD supervisions across feature maps) is large, which may lead to unexpected or wasted gradients during feature imitation. To make feature imitation directly contribute to accurate prediction for students, we propose Prediction-guided Feature Imitation, where we incorporate P_{dif} as position-wise loss weights to guide the efficient and accurate feature imitation.

We term the proposed method Knowledge Distillation for object detection via Rank mimicking and Prediction-guided feature imitation (KD-RP). To validate the effectiveness of KD-RP, we conduct extensive experiments on two widely-used object detection datasets, MS COCO (Lin et al. 2014) and PASCAL VOC (Everingham et al. 2010). Through the proposed KD-RP, ResNet50 based RetinaNet (Lin et al. 2017b) achieves 40.4% AP, which surpasses the baseline by 3.5%, and it also outperforms the previous SOTA methods. To summarize, our contributions are as follows:

- Through elaborately comparing the behaviour of teacher and student detection models, we obtain two meaningful observations, which have the potential to guide and inspire further designs on detection knowledge distillation.
- A novel effective type of knowledge, i.e., rank distribution of anchors is introduced, and it consistently outperforms the traditional soft label distillation through the proposed Rank Mimicking (RM) process.
- The proposed Prediction-guided Feature Imitation (PFI) is the first to employ the prediction difference to guide efficient feature imitation, which closely correlates feature imitation with accurate predictions.
- With the proposed RM and PFI, our KD-RP can significantly improve object detection, and outperform other distillation methods on MS COCO and PASCAL VOC benchmarks. With ResNet152 based RetinaNet as the teacher (40.1% AP), KD-RP improves ResNet50 based student from 36.9% to 40.4% on COCO.

Related Work

Object Detection

Object detection frameworks can be roughly divided into two categories: one-stage and two-stage detectors. In the early years, two-stage detectors dominate the detection field due to superior performance. Faster R-CNN (Ren et al. 2015) designs Region Proposal Network to generate candidate boxes in a fully convolutional manner, then uses RoI Pooling to crop features for sampled proposals and performs prediction refinement on these features. Cascade R-CNN (Cai and Vasconcelos 2018) proposes multiple sequential R-CNN heads to perform multiple refinements on proposals, so as to obtain more precise detection boxes. However, in the last two years, one-stage detectors become pop-

¹Anchor points for an anchor-free detector, or anchor boxes for an anchor-based detector

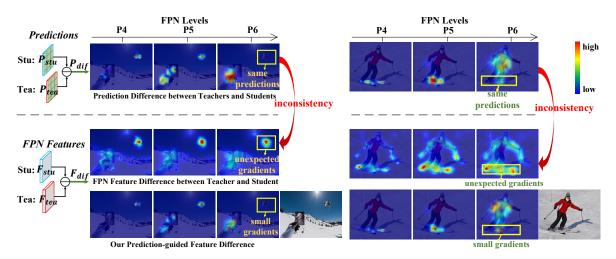


Figure 3: Two examples to illustrate the vanilla feature imitation does not directly contribute to accurate prediction. The 1st row: the prediction difference between teacher and student; the 2nd row: the FPN feature difference; the 3rd row: the calibrated feature difference by our PFI. The feature difference is positively correlated with distillation gradients.

ular thanks to their compact structure and low latency. Lin et al. propose Focal Loss (Lin et al. 2017b) to address the severe imbalance problem between positive and negative samples, and significantly narrows the performance gap between two-stage and one-stage detectors. FCOS (Tian et al. 2019) designs an anchor-free framework, removing the predefined anchors and directly predicting boxes from feature map points, which contributes to a clear and simple detection framework. ATSS (Zhang et al. 2020) proposes the label assignment is the intrinsic difference between anchor-free and anchor-based detectors, and it introduces adaptive training sample selection to assign positive anchors to instances in a dynamic manner. GFL (Li et al. 2020) introduces two types of focal losses, namely OFL and DFL, where OFL replaces the target label with the quality indicator (IoU), leading to a more accurate box rank, and DFL estimates bounding boxes by modeling regression offsets as general distributions. Considering that one-stage detectors are more efficient, practical and easier to deploy, we focus on knowledge distillation for one-stage detectors in this work.

Knowledge Distillation for Object Detection

Knowledge Distillation (KD) is formally proposed by Hinton et al. (Hinton, Vinyals, and Dean 2015) to pass dark knowledge from complicated teachers to compact students, enabling students to maintain strong performance as teachers. Besides image classification, KD is also widely applied to object detection tasks recently. Mimicking (Li, Jin, and Yan 2017) firstly extends KD methods to object detection, specifically, it attempts to employ traditional logits mimic learning to object detection, but fails and gets worse performance than supervised by GT only. Then it proposes to mimic features samples from regions of proposals. (Chen et al. 2017) views the intermediate feature imitation as hint learning, and designs a feature adaptation layer to align the dimension of the hint layer and guided layer, which also narrows the semantic gap between the hint and guided layers.

FGFI (Wang et al. 2019) claims detectors care more about local regions that overlap with ground truth objects, thus it estimates the imitation mask to only imitate features from the regions near object anchor locations. deFeat (Guo et al. 2021) points out the features derived from regions excluding objects also carry import information to distill students and can suppress false positives from the background. It carefully assigns different loss weights to foreground and background regions during the imitation. GID (Dai et al. 2021) proposes to distill student detectors in an instance-wise manner. It firstly generates proposals for instances, then uses RoI Align to crop instance features. At last, feature-based, response-based and relation-based distillation are performed on instance features.

In summary, previous feature imitation methods heavily rely on hand-craft region selection, specifically, they either adopt proposal regions (Li, Jin, and Yan 2017; Dai et al. 2021), or carefully select foreground regions based on priors (Wang et al. 2019). Besides, for output distillation, they all follow traditional soft label distillation (Hinton, Vinyals, and Dean 2015). Therefore, compared with these methods, we summarize our main differences as follows: (1) Our prediction-guided feature imitation adopts the whole feature maps to imitate, without any hand-craft region selection. And there are also No hyper-parameters to tune, which equips our method with stronger generalization. We do not rely on GT labels to partition foreground and background either. (2) To our best knowledge, we are the first to mimic the rank distribution of anchors. And we validate that the rank of anchors is more effective than traditional soft labels.

Methods

In this work, we propose KD-RP, a novel knowledge distillation method for object detection, which consists of Rank Mimicking and Prediction-guided Feature Imitation.

Classic Knowledge Distillation

In this section, we briefly recap the classic knowledge distillation for object detection. Firstly, for the classification branch, the cross-entropy (CE) loss is usually incorporated to align class probabilities p_s^i with one-hot labels y_i :

$$Loss_{CE} = -\sum_{i=1}^{N} y_i log(p_s^i), \tag{1}$$

where i refers to the ith sample. Besides, the class probabilities of teacher models can serve as soft labels to provide the structural information between different categories (Hinton, Vinyals, and Dean 2015). Kullback-Leibler (KL) divergence is incorporated to measure the distance between student probabilities $p_s^{i,c}$ and teacher probabilities $p_t^{i,c}$, where $c \in \{1,2,...,C\}$ is the class number. Through minimizing their KL divergence, we can realize the prediction alignment:

$$p_{s}^{i,c'} = \frac{exp(p_{s}^{i,c}/T)}{\sum_{j=1}^{C} exp(p_{s}^{i,j}/T)} \quad p_{t}^{i,c'} = \frac{exp(p_{t}^{i,c}/T)}{\sum_{j=1}^{C} exp(p_{t}^{i,j}/T)}$$
(2)
$$Loss_{KL} = -\sum_{j=1}^{C} p_{t}^{i,c'} log(\frac{p_{s}^{i,c'}}{p_{t}^{i,c'}}).$$
(3)

Apart from predictions, intermediate feature maps also carry rich information (Romero et al. 2014), and forcing students to imitate intermediate features from teachers can significantly accelerate the training convergence and improve student performance (Sun et al. 2020; Guo et al. 2021). Feature Pyramid Network (FPN) (Lin et al. 2017a) aggregates features from different stages of backbones, contributing to semantically stronger features. Some works (Guo et al. 2021) empirically validate imitating features from FPN is better than imitating them from backbones, thus we also adopt FPN feature imitation in this work, which can be formally described as:

$$Loss_{mse} = \frac{1}{L} \sum_{l=1}^{L} \frac{1}{H_l * W_l} ||F_l^s - F_l^t||_2^2, \tag{4}$$

where L refers to the number of FPN levels, and H_l , W_l refer to the height and width of the lth level FPN features.

Rank Mimicking

We apply traditional soft labels to various detectors, and observe that soft labels can only bring negligible improvements to object detection, with results shown in Tab. 2. Similar conclusions are drawn in (Li, Jin, and Yan 2017), which claims classic logits matching does not work well in object detection. We conjecture the reasons mainly come from the following two aspects: (1) Many detectors transfer the multiclass classification into multiple binary classifications (Lin et al. 2017b; Tian et al. 2019; Zhang et al. 2020; Li et al. 2020), abandoning the structural relationships between different categories. (2) In one-stage detectors, the score is used not only to distinguish different categories, but also to rank boxes for NMS. Especially for the SOTA detectors (i.e.

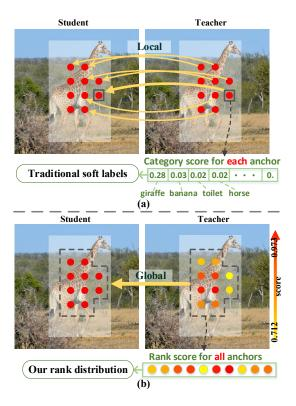


Figure 4: Comparison between traditional soft labels (a) and our rank distribution (b). Yellow and red points refer to anchors. While traditional soft label methods locally transfer individual category score knowledge, our method can distill the global relationship, i.e., rank distribution, from teachers, leading to further performance improvement.

GFL (Li et al. 2020, 2021) and VarifocalNet (Zhang et al. 2021)), they employ joint scores to represent the class probability and localization quality at the same time. Therefore, distilling soft labels for object detection is sub-optimal.

Through comparing the detection results between teacher and student, we find their performance gap may come from the different rank distributions of anchors. Some examples are shown in Fig. 2. For easy examples, the student predicts the final detection box from the same anchor as the teacher; while for hard examples, the student lags behind the teacher. To be specific, the student produces the inferior detection box, which is regressed from a distinct anchor compared with the teacher, indicating that the rank distribution heavily affects detection performance.

In modern object detection, for one instance, we usually assign multiple positive anchors to it. Detection models are capable of modeling the relationships between these anchors, and assigning higher scores to those high-quality anchors. We visualize the positive anchors along with their scores in Fig. 4 (b). It is obvious that anchors located at objects are assigned with higher scores than those located at background regions. However, the capacity of modeling anchor relations differs for the teacher and student. As Fig. 2 indicating, for easy examples, both teachers and students can

model precise anchor relationships; however, for hard examples, students are weaker than teachers in modeling relations due to limited capacity. Therefore, the rank distribution from teachers can serve as effective knowledge to transfer, enabling students to model precise relationships. Different from traditional soft label distillation which is conducted on each anchor locally and individually, **our rank distribution models relationships between different positive anchors for each instance in a global manner**.

We propose Rank Mimicking (RM) to transfer the rank distribution from teachers to students. Specifically, RM is performed in an instance-wise manner. For a certain instance (noted as j), we note its assigned N positive anchors as a_i^j , where $i \in \{1,...,N\}$, and their corresponding classification scores from the target category as s_i^j for student and t_i^j for teachers. To obtain the rank distribution, we apply the Softmax function to these anchor scores,

$$s_i^{j'} = \frac{exp(s_i^j)}{\sum_{m=1}^N exp(s_m^j)} \quad t_i^{j'} = \frac{exp(t_i^j)}{\sum_{m=1}^N exp(t_m^j)}.$$
 (5)

Then we minimize the KL divergence between teacher and student's rank distributions:

$$Loss_{RM} = -\frac{1}{M} \sum_{j=1}^{M} \sum_{i=1}^{N} t_i^{j'} log(\frac{s_i^{j'}}{t_i^{j'}}).$$
 (6)

where M refers to the number of instances. Besides ranking candidate boxes directly by their scores, we can also rank them by the box quality (IoU with GT). We conduct the ablation study later in Experiments to compare the two forms of rank distribution.

Prediction-Guided Feature Imitation

Feature imitation has been proved to be a general and effective knowledge distillation method (Romero et al. 2014). However, in object detection, feature maps from multiple FPN levels are of high-dimension, and directly imitating high-dimensional information is too difficult for compact students. Therefore, selecting the most informative regions to imitate is necessary. Previous works either imitate proposal features, or they delicately design imitation masks based on some prior, e.g., features near target objects usually carry more information than that from background regions. However, these heuristic designs prevent feature imitation from performing in an adaptive manner, and also have the risk of falling into a local optimum.

Our intuition is that regions with large prediction differences carry important information on why students lag behind teachers. Therefore, during feature imitation, paying more attention to these regions will effectively help students catch up with teachers. We first visualize the feature difference and prediction difference between teacher and student for vanilla feature imitation, but we find inconsistency between them, as shown in Fig. 3. As the feature difference is positively correlated with the imitation supervision (as Equ. (4)), regions with large feature differences will receive dramatic gradients during feature imitation. On the region inside the yellow box, prediction differences are small,

which illustrates that the student can perform precise predictions as teachers by itself. Therefore, it is expected that these regions only need to receive small gradients during feature imitation and students can generate features on their own. However, in fact, feature differences in these regions are large, resulting in unexpected gradients which force students to generate the same features as teachers. The inconsistency between prediction differences and feature differences makes feature imitation inefficient and even impairs student training.

Based on the above observations, we propose Prediction-guided Feature Imitation (PFI). Specifically, we incorporate the position-wise prediction difference as guidance of feature imitation, and force imitation to focus on regions with large prediction differences. Here, for simplicity, we only consider classification maps as prediction maps $(P_{stu} \in \mathbb{R}^{H \times W \times C})$. P_{stu}^c refers to the predicted probability map for the class c. The prediction map from teachers is denoted as $P_{tea} \in \mathbb{R}^{H \times W \times C}$. The prediction differences between teacher and student are noted as:

$$P_{dif} = \frac{1}{C} \sum_{c=1}^{C} |P_{stu}^{c} - P_{tea}^{c}|^{2}, \tag{7}$$

where $P_{dif} \in \mathbb{R}^{H \times W}$, representing the position-wise prediction difference. We also note the position-wise feature difference as:

$$F_{dif} = \frac{1}{Q} \sum_{a=1}^{Q} |F_{stu}^{q} - F_{tea}^{q}|^{2}, \tag{8}$$

where F_s^q represents the qth channel of student FPN features. Then we use P_{dif} to calibrate feature imitation via element-wise product:

$$Loss_{PFI} = \frac{1}{L} \sum_{l=1}^{L} \frac{1}{H_l * W_l} ||P_{dif} \odot F_{dif}||_2^2.$$
 (9)

Overall Loss Function

We train the student model end-to-end, and the overall loss function for distilling the student model is as follows:

 $Loss = Loss_{task} + \alpha Loss_{RM} + \beta Loss_{PFI},$ (10) where $Loss_{task}$ is the task loss for object detection. α and β are used to balance each loss in the same scale. We empirically set α to 4 and β to 1.5 by default.

Experiments

Datasets and Metrics

COCO is a large-scale object detection benchmark (Lin et al. 2014). Following the standard practice (Lin et al. 2017a,b), we use the *trainval135k* (115K images) for training, and *minival* set (5K images) as validation. We conduct ablation studies and report main results on the *minival* set. We select COCO Average Precision (AP) as the metric.

PASCAL VOC is also used to evaluate the robustness of our KD-RP (Everingham et al. 2010). We choose the 5k *trainval* images split in VOC 2007 and 16k *trainval* images split in VOC 2012 for training, and 5k *test* images split in VOC 2007 for test. The performance is measured by VOC-style mAP with IoU threshold at 0.5.

Method	Distillation	AP	AP_{50}	AP_{75}	AP_S	AP_M	AP_L
Teacher	ResNet50-RetinaNet	36.1	56.0	38.6	20.0	39.9	47.9
Student	ResNet18-RetinaNet	31.9	50.4	33.8	16.6	34.6	43.8
KD: Rank Mimicking	R50-R18-RetinaNet	33.3 (+1.4)	51.2	35.6	17.3	36.3	44.9
KD: Prediction-guide Feature Imitation	R50-R18-RetinaNet	34.2 (+2.3)	53.0	36.5	17.3	37.6	46.9
KD: PFI + RM	R50-R18-RetinaNet	34.8 (+2.9)	53.2	37.2	17.9	38.1	47.6
Teacher	ResNet50-FCOS	36.6	55.5	38.7	20.4	40.6	47.2
Student	ResNet18-FCOS	32.5	50.2	34.4	17.8	35.6	42.6
KD: Rank Mimicking	R50-R18-FCOS	33.4 (+0.9)	51.0	35.6	18.3	36.4	44.0
KD: Prediction-guide Feature Imitation	R50-R18-FCOS	34.8 (+2.3)	53.0	36.8	19.5	38.5	45.2
KD: PFI + RM	R50-R18-FCOS	35.1 (+2.6)	53.3	37.1	19.3	38.9	45.9
Teacher	ResNet50-ATSS	38.7	57.8	41.6	23.9	42.2	49.0
Student	ResNet18-ATSS	34.8	53.1	37.1	19.3	37.9	45.61
KD: Rank Mimicking	R50-R18-ATSS	35.4 (+0.6)	53.3	37.9	19.3	38.6	46.1
KD: Prediction-guide Feature Imitation	R50-R18-ATSS	36.9 (+2.1)	55.4	39.4	21.7	40.2	48.2
KD: PFI + RM	R50-R18-ATSS	37.1 (+2.3)	55.3	39.5	21.0	40.7	48.1
Teacher	ResNet50-GFL	39.9	58.6	42.6	22.8	43.7	51.9
Student	ResNet18-GFL	35.8	53.6	38.0	19.8	38.7	46.9
KD: Rank Mimicking	R50-R18-GFL	36.4 (+0.6)	53.8	38.7	19.8	39.3	48.0
KD: Prediction-guide Feature Imitation	R50-R18-GFL	38.1 (+2.3)	56.3	40.4	21.0	41.6	50.0
KD: PFI + RM	R50-R18-GFL	38.3 (+2.5)	56.3	40.7	21.8	41.7	51.0

Table 1: Results of the proposed RM and PFI on COCO dataset with different detection frameworks.

KD Method	mAP			
KD Method	RetinaNet	FCOS	GFL	
Teacher R50	36.1	36.6	39.9	
Student R18	31.9	32.5	35.8	
soft labels	32.4 (+0.5)	32.9 (+0.4)	36.0 (+0.2)	
Rank Mimicking	33.3 (+1.4)	33.4 (+0.9)	36.4 (+0.6)	

Table 2: Comparison between traditional soft label distillation and our Rank Mimicking on COCO benchmark.

Implementation Details

All experiments are performed in 8 GTX 1080Ti GPUs. We use SGD as optimizer with a batchsize of 2 images per GPU. For ablation studies on COCO, all models are trained for 12 epochs, knows as 1x schedule. The learning rate is set as 0.02, and divided by 10 at 8-th and 11-th epoch. Following the practices in GID (Dai et al. 2021), when comparing with the state-of-the-art methods (Tab. 6), we adopt 2x schedule (24 epochs). On PASCAL VOC, models are trained for 18 epochs with an initial learning rate of 0.02, then the learning rate is divide by 10 at the 14-th and 16-th epoch.

Ablation Study

Effectiveness of each component. To validate the effectiveness and robustness, we implement our KD-RP on different detectors with various backbones. (1) With the ResNet50 (He et al. 2016) based detectors as the teacher and ResNet18 based detectors as the student, we apply Rank Mimicking (RM) and Prediction-guided Feature Imitation (PFI) to advanced detectors (RetinaNet (Lin et al. 2017b), FCOS (Tian et al. 2019), ATSS (Zhang et al. 2020) and GFL (Li et al. 2020)) step by step. The results are reported in Tab. 1. Firstly, for all detectors, both RM and PFI ob-

RM	PFI	R50 (36.1)	R101 (37.8)	mbv2 (29.6)
KWI	FII	R18 (31.9)	R50 (36.1)	mbv2-half (25.3)
$\overline{\hspace{1cm}}$		33.3 (+1.4)	37.1 (+1.0)	26.7 (+1.4)
	\checkmark	34.2 (+2.3)	38.1 (+2.0)	27.7 (+2.4)
\checkmark	\checkmark	34.8 (+2.9)	38.4 (+2.3)	27.9 (+2.6)

Table 3: AP results of the proposed RM and PFI on COCO dataset with different teacher-student pairs. The 1st and 2nd rows refer to the teacher and student, respectively. Numbers in brackets after networks refer to their performance.

cls rank	loc rank	AP	AP_{50}	AP_{75}
✓		32.9	51.5	35.0
✓	✓	33.3	51.2	35.6
S: R18-F	RetinaNet	31.9	50.4	33.8
T: R50-RetinaNet		36.1	56.0	38.6

Table 4: Ablation study on two forms of rank distribution.

tain significant improvements. On RetinaNet, our RM obtains 1.4% gains based on the baseline. And our PFI obtains at least 2.1% gains on four detectors. Secondly, RM and PFI can complement each other. Equipped With both RM and PFI, our KD-RP achieves the best performance. Specifically, on RetinaNet, our method gets 2.9% improvement, which makes up 69% performance gap between teacher and student. (2) We adopt RetinaNet as the detector and validate KD-RP on different teacher-student pairs. Tab. 3 indicates each of proposed components consistently obtains significant improvements, regardless of weak (mbv2-half (Sandler et al. 2018)) or strong (ResNet50) student backbones. On all teacher-student pairs, our RM gets more than 1% improvements.

Comparison with traditional soft label distillation. In

Methods	AP	AP_{50}	AP_{75}
whole map	37.6	55.8	40.0
Positive samples	37.2	55.3	39.5
Negative samples	37.5	55.4	39.9
GT Mask	37.5	55.5	40.1
PFI (ours)	38.1	56.3	40.4
S: R18-GFL	35.8	53.6	38.0
T: R50-GFL	39.9	58.6	42.6

Table 5: Comparison between our PFI and other feature imitation methods on COCO.

Methods	Distillation	AP	AP_S	AP_M	AP_L
Teacher	R101-RetinaNet	38.5	20.6	42.6	51.6
Student	R50-RetinaNet	36.9	19.9	40.7	49.0
Fitnet*	R101-R50-Retina	37.4	20.8	40.8	50.9
FGFI*	R101-R50-Retina	38.6	21.4	42.5	51.5
GID^*	R101-R50-Retina	39.1	22.8	43.1	52.3
KD-RP (ours)	R101-R50-Retina	39.6	21.4	44.0	52.5
Teacher	R152-RetinaNet	40.1	24.1	43.9	52.8
Student	R50-RetinaNet	36.9	19.9	40.7	49.0
FGFI [†]	R152-R50-Retina	38.9	21.9	42.5	52.2
DeFeat [†]	R152-R50-Retina	39.7	23.4	43.6	52.9
KD-RP (ours)	R152-R50-Retina	40.4	23.2	44.6	53.8

Table 6: Comparison with state-of-the-art methods on COCO. * and † indicate the results borrowed from GID (Dai et al. 2021) and DeFeat (Guo et al. 2021), respectively.

Tab. 2, we compare two output distillation methods: traditional soft label distillation (Hinton, Vinyals, and Dean 2015) and our rank mimicking. It is obvious that soft labels can only bring negligible improvements to detectors (around $0.2\% \sim 0.5\%$ AP). And our RM can consistently surpass soft labels on three detectors, indicating the rank mimicking is a more effective distillation method for object detection.

Comparing two types of rank distribution. Object detection consists of two tasks: classification and regression, thus the candidate boxes can be ranked based on two indicators: classification score and predicted box quality. We compare these two types of rank distribution in Tab. 4. When only mimicking the rank distribution of classification scores, it can bring 1.0% AP gains to the baseline. And we further ask students to mimic the rank distribution of predicted box quality, it can obtain 33.3% AP, surpassing the baseline by 1.4%. These results validate both two types of rank distribution can serve as effective knowledge to distill, and mimicking both of them achieves the best performance.

Comparison with other feature imitation masks. We list some common feature imitation masks in Tab 5. We firstly imitate the whole feature maps from FPN and get a 1.8% AP improvement. Then, we partition all training samples into positive and negative samples according to the label assignment, and we imitate features from positive samples and negative samples respectively. The results suggest imitating only positive or only negative is inferior to imitating the whole feature maps. We also imitate features inside the ground-truth boxes and obtains 37.5% AP. Compared with these heuristics-based imitation masks, our PFI surpasses them by a large margin, at least 0.5% AP, which benefits

Methods	Distillation	mAP
Teacher	R101-RetinaNet	81.9
Student	R50-RetinaNet	81.1
Fitnet*	R101-R50-Retina	81.4
FGFI*	R101-R50-Retina	81.5
GID^*	R101-R50-Retina	82.0
KD-RP (ours)	R101-R50-Retina	82.2

Table 7: Comparison with SOTA methods on VOC. * indicate that results are borrowed from GID (Dai et al. 2021).

from the adaptive imitation region selection and tight correlation between feature imitation and prediction accuracy.

Comparison with State-of-the-art Methods

We compare our KD-RP with other SOTA distillation methods on COCO (Lin et al. 2014) and PASCAL VOC (Everingham et al. 2010) benchmarks. For a more comprehensive comparison on COCO, we adopt two teacher-student pairs, including R152-R50 (used in DeFeat (Guo et al. 2021)) and R101-R50 (used in GID (Dai et al. 2021)). We align our training settings with DeFeat and GID, then collect results from their papers. As Tab. 6 indicates, KD-RP surpasses previous SOTAs with a large margin (at least 0.5% AP) for two teacher-student pairs. Fitnet (Romero et al. 2014), FGFI (Wang et al. 2019) and GID all select feature imitation regions based on human priors, and our method surpasses them by 2.2%, 1.0% and 0.5% respectively, indicating our prediction-guided manner is superior to their handcraft designs. DeFeat delicately sets loss weights to control the influence of foreground and background regions in the distillation process, and obtains 39.7% AP. Compared with it, our KD-RP does not rely on GT labels to explicitly partition foreground and background, and does not need to fine-tune the hyper-parameters either. Finally, KD-RP obtains 40.4% AP, surpassing DeFeat by 0.7%. Comparison results on VOC are reported in Tab. 7. Through the distillation, ResNet50-based RetinaNet improves the baseline from 81.1% to 82.2%, obtaining state-of-the-art performance.

From Tab. 6, we can observe KD-RP lags behind GID on AP_S . Because GID adopts RoIAlign (He et al. 2017) to resize features of different sizes into the same size during the imitation. However, for pixel-wise distillation, small-scale objects usually receive fewer supervisions. Addressing the scale variance for pixel-wise distillation goes beyond the scope of this work, and we leave it for further research.

Conclusion

In this paper, through studying the behaviour difference of teacher and student, we propose a novel knowledge distillation method for object detection named KD-RP, which consists of rank mimicking and prediction-guided feature imitation. RM incorporates a novel type of knowledge, namely rank distribution, as the distillation target, which consistently outperforms traditional soft label distillation. Besides, the proposed PFI attempts to correlate feature imitation with prediction accuracy, which contributes to efficient feature imitation. Extensive experiments on COCO and VOC validate effectiveness and generalization of our KD-RP.

Acknowledgements

This work was supported by the funds for International Cooperation and Exchange of the National Natural Science Foundation of China (Grant No. 61861136011), National Natural Science Foundation of China (Grant No. 62172225), the Fundamental Research Funds for the Central Universities (No. 30920032201) and National Key R&D Program of China (2017YFC0820601, 2021YFA1001100).

References

- Cai, Z.; and Vasconcelos, N. 2018. Cascade r-cnn: Delving into high quality object detection. In *Proceedings of the IEEE conference on computer vision and pattern recognition*, 6154–6162.
- Chen, G.; Choi, W.; Yu, X.; Han, T.; and Chandraker, M. 2017. Learning efficient object detection models with knowledge distillation. *Advances in neural information processing systems*, 30.
- Dai, X.; Jiang, Z.; Wu, Z.; Bao, Y.; Wang, Z.; Liu, S.; and Zhou, E. 2021. General Instance Distillation for Object Detection. In *Proceedings of the IEEE/CVF Conference on Computer Vision and Pattern Recognition*, 7842–7851.
- Everingham, M.; Van Gool, L.; Williams, C. K.; Winn, J.; and Zisserman, A. 2010. The pascal visual object classes (voc) challenge. *International journal of computer vision*, 88(2): 303–338.
- Guo, J.; Han, K.; Wang, Y.; Wu, H.; Chen, X.; Xu, C.; and Xu, C. 2021. Distilling Object Detectors via Decoupled Features. In *Proceedings of the IEEE/CVF Conference on Computer Vision and Pattern Recognition*, 2154–2164.
- He, K.; Gkioxari, G.; Dollár, P.; and Girshick, R. 2017. Mask r-cnn. In *Proceedings of the IEEE international conference on computer vision*, 2961–2969.
- He, K.; Zhang, X.; Ren, S.; and Sun, J. 2016. Deep residual learning for image recognition. In *Proceedings of the IEEE conference on computer vision and pattern recognition*, 770–778.
- Hinton, G.; Vinyals, O.; and Dean, J. 2015. Distilling the knowledge in a neural network. *arXiv preprint arXiv:1503.02531*.
- Li, Q.; Jin, S.; and Yan, J. 2017. Mimicking very efficient network for object detection. In *Proceedings of the ieee conference on computer vision and pattern recognition*, 6356–6364.
- Li, X.; Wang, W.; Hu, X.; Li, J.; Tang, J.; and Yang, J. 2021. Generalized focal loss v2: Learning reliable localization quality estimation for dense object detection. In *Proceedings of the IEEE/CVF Conference on Computer Vision and Pattern Recognition*, 11632–11641.
- Li, X.; Wang, W.; Wu, L.; Chen, S.; Hu, X.; Li, J.; Tang, J.; and Yang, J. 2020. Generalized focal loss: Learning qualified and distributed bounding boxes for dense object detection. *arXiv* preprint arXiv:2006.04388.
- Lin, T.-Y.; Dollár, P.; Girshick, R.; He, K.; Hariharan, B.; and Belongie, S. 2017a. Feature pyramid networks for object detection. In *Proceedings of the IEEE conference on computer vision and pattern recognition*, 2117–2125.

- Lin, T.-Y.; Goyal, P.; Girshick, R.; He, K.; and Dollár, P. 2017b. Focal loss for dense object detection. In *Proceedings* of the *IEEE international conference on computer vision*, 2980–2988.
- Lin, T.-Y.; Maire, M.; Belongie, S.; Hays, J.; Perona, P.; Ramanan, D.; Dollár, P.; and Zitnick, C. L. 2014. Microsoft coco: Common objects in context. In *European conference on computer vision*, 740–755. Springer.
- Redmon, J.; and Farhadi, A. 2017. YOLO9000: better, faster, stronger. In *Proceedings of the IEEE conference on computer vision and pattern recognition*, 7263–7271.
- Ren, S.; He, K.; Girshick, R.; and Sun, J. 2015. Faster r-cnn: Towards real-time object detection with region proposal networks. *Advances in neural information processing systems*, 28: 91–99.
- Romero, A.; Ballas, N.; Kahou, S. E.; Chassang, A.; Gatta, C.; and Bengio, Y. 2014. Fitnets: Hints for thin deep nets. *arXiv preprint arXiv:1412.6550*.
- Sandler, M.; Howard, A.; Zhu, M.; Zhmoginov, A.; and Chen, L.-C. 2018. Mobilenetv2: Inverted residuals and linear bottlenecks. In *Proceedings of the IEEE conference on computer vision and pattern recognition*, 4510–4520.
- Sun, R.; Tang, F.; Zhang, X.; Xiong, H.; and Tian, Q. 2020. Distilling Object Detectors with Task Adaptive Regularization. *arXiv preprint arXiv:2006.13108*.
- Tan, M.; Pang, R.; and Le, Q. V. 2020. Efficientdet: Scalable and efficient object detection. In *Proceedings of the IEEE/CVF conference on computer vision and pattern recognition*, 10781–10790.
- Tian, Z.; Shen, C.; Chen, H.; and He, T. 2019. Fcos: Fully convolutional one-stage object detection. In *Proceedings of the IEEE/CVF international conference on computer vision*, 9627–9636.
- Wang, T.; Yuan, L.; Zhang, X.; and Feng, J. 2019. Distilling object detectors with fine-grained feature imitation. In *Proceedings of the IEEE/CVF Conference on Computer Vision and Pattern Recognition*, 4933–4942.
- Zhang, H.; Wang, Y.; Dayoub, F.; and Sunderhauf, N. 2021. Varifocalnet: An iou-aware dense object detector. In *Proceedings of the IEEE/CVF Conference on Computer Vision and Pattern Recognition*, 8514–8523.
- Zhang, S.; Chi, C.; Yao, Y.; Lei, Z.; and Li, S. Z. 2020. Bridging the gap between anchor-based and anchor-free detection via adaptive training sample selection. In *Proceedings of the IEEE/CVF conference on computer vision and pattern recognition*, 9759–9768.